

#### Endicott Research Group, Inc.

2601 Wayne St., Endicott, NY 13760 607-754-9187 Fax 607-754-9255 http://www.ergpower.com

# SF2S4225F



## Specifications and Applications Information

07/23/12 Preliminary


The ERG Smart Force Series of LED backlight units are specifically designed for applications which require wide dimming and LCD brightness stability. The SF2S4225F is designed to provide backlighting for the AU Optronics G220SW01 V0 display.

Designed, manufactured and supported within the USA, the SFS features:

- ✓ High dimming ratio
- ✓ One year warranty

# Connector Input Connector Molex 51021-0800 J1-1 Cathode 1 J1-2 Anode A J1-3 Cathode 2 J1-4 Anode B J1-5 Cathode 3 J1-6 N/C J1-7 Cathode 4 J1-8 N/C

### Smart Force LED Backlight Unit





# Endicott Research Group, Inc. 2601 Wayne St., Endicott, NY 13760 607-754-9187 Fax 607-754-9255

SF2S4225F



http://www.ergpower.com

#### Absolute Maximum Ratings (1)

Rating	Symbol	Value	Units
Forward Current (2)	I <sub>F</sub>	150	mA
Pulse Forward Current (2)(3)	I <sub>P</sub>	300	mA
Component Surface Temperature	Ts	-40 to +110	°C
Storage Temperature	Tstg	-40 to +100	°C

#### **Maximum Recommended Operating Conditions**

Rating	Symbol	Value	Units
Forward Current (4)(5)	I <sub>F</sub>	100	mA
Pulse Forward Current	I <sub>P</sub>	200	mA
Component Surface <sup>(5)</sup> Temperature	Ts	-40 to +100	°C

#### **Electrical Characteristics**

Unless otherwise noted Vin = 48.00 Volts dc and Ta = 25°C

Characteristic	Symbol	Min	Тур	Max	Units
Number of Strings	-	1	2	1	-
LED Forward Voltage	V <sub>F</sub>	-	2.9	3.2	V
String voltage	V <sub>S</sub>	-	29.0	32.0	V

Specifications subject to change without notice.

- (1) Operation above maximum recommended operating conditions will require thermal management actions and will decrease LED lifetime.
- (2) Current is specified per string.
- (3) Maximum duty cycle is 50% for pulsed current drive at 200mA, pulse width <= 10ms.
- (4) Strings are to be driven with a current source.
- (5) Operation at or below the maximum recommended component surface temperature and forward current rating allows presumption of a 60,000 hour LED lifetime. (Lifetime is time to 70% Lumen maintenance)





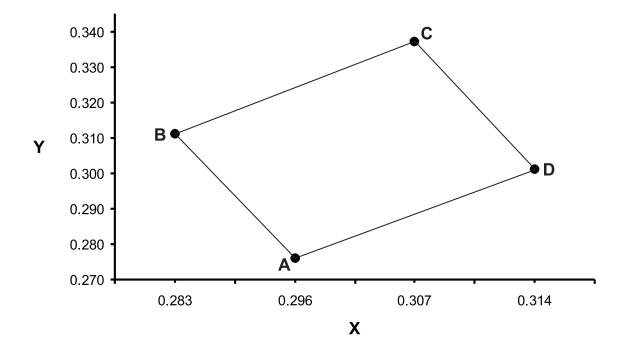
#### **Backlight Chromaticity Coordinate Boundaries** (1)

(Ta = 25°C)

	Α	В	С	D
Х	0.296	0.283	0.307	0.314
Υ	0.276	0.311	0.337	0.301

(1) Each column (A, B, C and D) represents an X,Y coordinate on the CIE 1931 chromaticity diagram.

#### CIE 1931 CHROMATICITY DIAGRAM





# SF2S4225F



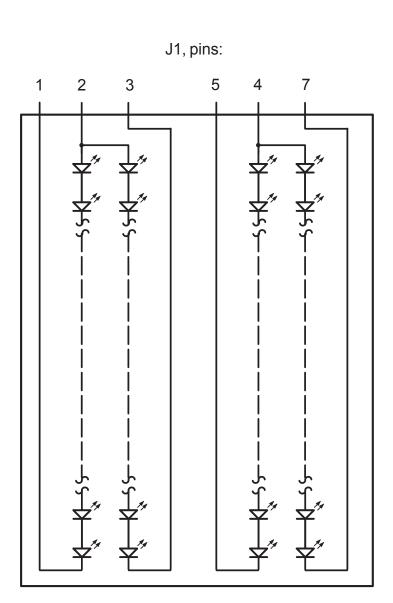


Figure 1
Connectivity



Endicott Research Group, Inc. (ERG) reserves the right to make changes in circuit design and/or specifications at any time without notice. Accordingly, the reader is cautioned to verify that data sheets are current before placing orders. Information furnished by ERG is believed to be accurate and reliable. However, no responsibility is assumed by ERG for its use.